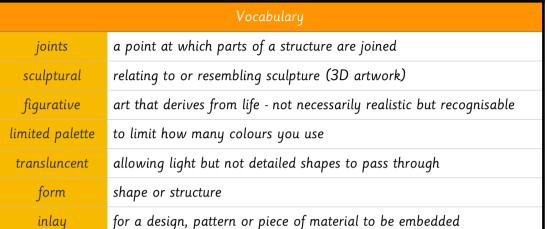




Year 5: 3D











We are going to be looking at the figurative sculptures of Alberto Giacometti and responding to his work by making drawings of figures in the distance that we will then make 3D using modroc.



How to make a tissue bowl:

cling film

PVA glue

- Cover the form with cling film and fasten with masking tape.
- 2. Select your tissue paper colours.
- 3. Coat the cling film with PVA glue and overlap the coloured tissue.
- 4. Cover the finished bowl with a last layer of PVA.
- Remove bowl from form and trim away cling film.

